Model 950XLT2

**ZURN** WILKINS

# Top Access Double Check Valve Assembly

# Application

Ideal for use where Lead-Free\* valves are required. Designed for installation on potable water lines to protect against both backsiphonage and backpressure of polluted water into the potable water supply. A test cock plug is provided to protect against fouling caused by insects, dirt and debris. Assembly shall provide protection where a potential non-health hazard exists.

# **Standards Compliance**

- (Unless otherwise noted, applies to 3/4" thru 2" Horizontal)
- ASSE® Listed 1015 (Vertical flow-up:1 1/4" thru 2")
- IAPMO® Listed
- CSA® Certified (Vertical flow-up:1 1/2" & 2")
- AWWA Compliant C510
- Approved by the Foundation for Cross Connection Control and Hydraulic Research at the University of Southern California
- NSF® Listed Standard 61, Annex G\*
- Certified to NSF/ANSI 372\* by IAPMO R&T

\*(0.25% MAX. WEIGHTED AVERAGE LEAD CONTENT)

## Materials

Main valve body	Low Lead Cast Bronze ASTM B 584
Access covers	Low Lead Cast Bronze ASTM B 584
Fasteners	Stainless Steel, 300 Series
Elastomers	Silicone (FDA approved)
	Buna Nitrile (FDA approved)
Polymers	Noryl™, NSF Listed
Springs	Stainless steel, 300 series
Test cock cover	Plastic



# Features

## Sizes: 3/4", 1", 1 1/4", 1 1/2", 2" Maximum working water pressure Maximum working water temperature Hydrostatic test pressure End connections Threaded

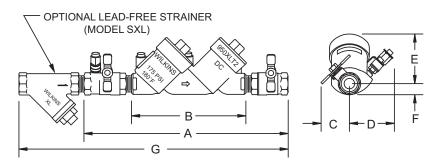
175 PSI 180°F 350 PSI ANSI B1.20.1

**Options** (Suffixes can be combined)

- FT with "Fast Test" test cocks
- S with Model SXL lead-free bronze "Y" type strainer

# Accessories

- Repair kit (rubber only)
- Thermal expansion tank (Model XT)
- Stainless steel ball valve handles
- QT-SET Quick Test Fitting Set



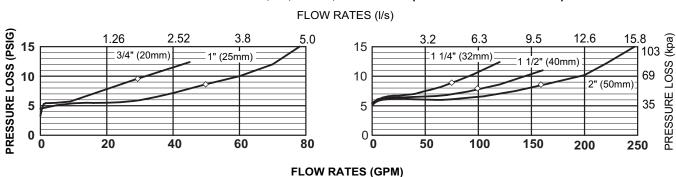
# Dimensions & Weights (do not include pkg.)

DIMENSIONS (approximate)																	
MODEL SIZE		А		В		с		D		E		F				WITH BALL	
														G			
				.												VALVES	
in.	mm	in.	mm	in.	mm	in.	mm	in.	mm	l in.	mm	l in.	mm	in.	mm	lbs.	kg
3/4	20	13	330	8 3/4	222	2 3/8	60	2 5/16	59	3 5/16	84	3/4	19	17 5/8	448	6	2.7
1	25	14	356	8 3/4	222	2 1/2	64	2 5/16	59	3 5/16	84	3/4	19	19 3/4	502	12	5.4
1 1/4	32	19 5/8	499	13 3/4	349	4	102	3 5/8	92	4 3/8	111	1 5/16	33	24 3/4	629	22	10
1 1/2	40	20 5/16	516	13 3/4	349	5 3/8	137	3 5/8	92	4 3/8	111	1 5/16	33	25 15/16	659	22	10
2	50	21 3/8	543	13 3/4	349	5 13/16	148	3 5/8	92	4 3/8	111	1 5/16	33	28 5/16	719	29	13.2

### Zurn Industries, LLC | Wilkins

1747 Commerce Way, Paso Robles, CA U.S.A. 93446 Ph. 855-663-9876, Fax 805-238-5766 In Canada | **Zurn Industries Limited** 3544 Nashua Drive, Mississauga, Ontario L4V 1L2 Ph. 905-405-8272, Fax 905-405-1292

www.zurn.com

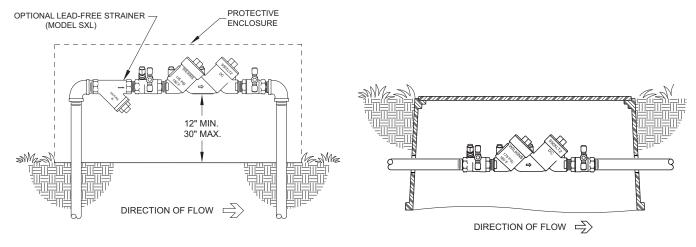


# MODEL 950XLT2 3/4", 1", 1 1/4", 1 1/2" & 2" (STANDARD & METRIC)

## **Typical Installation**

Local codes shall govern installation requirements. To be installed in accordance with the manufacturer's instructions and the latest edition of the Uniform Plumbing Code. Unless otherwise specified, the assembly shall be mounted at a minimum of 12" (305mm) and a maximum of 30" (762mm) above adequate drains with sufficient side clearance for testing and maintenance. If installed below grade, be certain adequate drainage is provided to prevent the device from being submerged.

Capacity thru Schedule 40 Pipe							
Pipe size	5 ft/sec	7.5 ft/sec	10 ft/sec	15 ft/sec			
1/8"	1	1	2	3			
1/4"	2	2	3	5			
3/8"	3	4	6	9			
1/2	5	7	9	14			
3/4"	8	12	17	25			
1"	13	20	27	40			
1 1/4"	23	35	47	70			
1 1/2"	32	48	63	95			
2"	52	78	105	167			



#### OUTDOOR INSTALLATION



### Specifications

The Double Check Type Backflow Preventer shall be certified to NSF/ANSI 372, shall be ASSE Listed 1015, rated to 180°F, and supplied with full port ball valves. The main body and access covers shall be low lead bronze (ASTM B 584), the seat ring and all internal polymers shall be NSF® Listed Noryl<sup>™</sup> and the seat disc elastomers shall be SILICONE. The first and second check shall be located at a 45° angle and accessible for maintenance from the top of the device, without removing the device from the line. Each check shall have separate access covers and test cocks shall be accessible from the top of the device. Test cocks shall be protected from debris by a plug. The Double Check Type Backflow Preventer shall be a ZURN WILKINS Model 950XLT2.

Zurn Industries, LLC | Wilkins1747 Commerce Way, Paso Robles, CA U.S.A. 93446 Ph. 855-663-9876, Fax 805-238-5766In Canada | Zurn Industries Limited3544 Nashua Drive, Mississauga, Ontario L4V 1L2 Ph. 905-405-8272, Fax 905-405-1292